FLNW2 SERIES OUTDOOR LIGHTING

FLNW2-30W-30K FLNW2-30W-50K



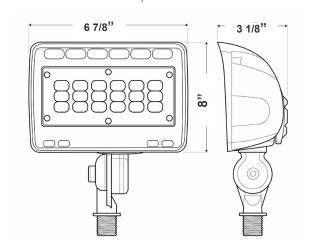


The fixture has classic traditional appearance, professional light distribution design, 90x120-degree beam angle, ideal for park landscaping, garden, architectural landscape lighting, suitable for wet locations

Customer Name:

Project Name:

Note: Type:



8"(H) x 3 1/8"(W) x 6 7/8"(D)

Features

- Die-cast Aluminum Housing with Powder Coat Finish (Dark Bronze)
- 1/2" Threaded Knuckle Stem

- 7-Year Warranty
- Lens Type: Plaid Tempered Glass + Aluminum Reflectors

Technical Specifications

Electrical:

Voltage: 12VWattage: 30WPower factor: >0.95Efficacy: 100/ 107 LM/W

Mechanical:

- Die-cast Aluminum Housing with Powder Coat Finish (Dark Bronze)
- Solid State Lighting Technology for Long Life, No Maintenance Needed and High-Efficiency
- High Conductive Aluminum LED Board
- 8-1/2" PC Spike Included
- 1/2" Threaded Knuckle Stem
- IP Rating: IP65
- Operating Temperature: -40°F to 104°F
- Suitable for Wet Locations
- Rotatable Shroud with Set Screw
- 7-Year Warranty

Lighting:

- LED Type/Brand: Lumileds LEDs / SMD 3030
- Total Lumens: 3000LM and 3200LM
- Color Temperature: 3000K / 5000K
- Color Rendering Index: >82
- Beam Angle: 90° x 120°
- Lifespan: 100,000 Hrs.

Applications:

• The fixture has classic traditional appearance, professional light distribution design, 90x120-degree beam angle, ideal for park landscaping, garden, architectural landscape lighting, suitable for wet locations

Other Models:

- 6W | 550LM | FLNW2-6W-30K
- 12W | 1200LM | FLNW2-12W-30K •
- 24W | 2400LM | FLNW2-24W-30K
- 50W | 5050LM | FLNW2-50W-30K

- 6W | 600LM | FLNW2-6W-50K
- 12W | 1290LM | FLNW2-12W-50K •
- 24W | 2550LM | FLNW2-24W-50K
- 50W | 5300LM | FLNW2-50W-50K

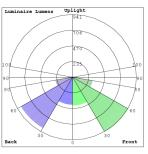


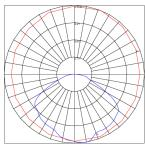


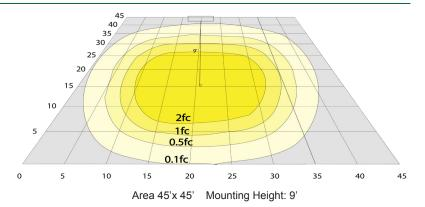




Photometrics: FLNW2-30W







BUG Rating: B1-U1-G1

Other Views:







Performance Table: FLNW2-30W

MODEL NO.	Wattage	Voltage	Lumens	Color Temp.	BUG Rating	LPW
FLNW2-30W-30K	30W	12V	3000LM	3000K	B1-U1-G1	100
FLNW2-30W-50K	30W	12V	3200LM	5000K	B1-U1-G1	106

Sample Ordering

Model	Watt	Volt	Color Temp.		
FLNW2	– 30W –	12V	_		
			30K = 3000K		
			50K = 5000K		

Accessories:

Blank = No Option For Accessories FLN-SH24 = Cutoff Shroud

ACCESSORIES:



