# FLNW2 SERIES OUTDOOR LIGHTING

FLNW2-50W-30K FLNW2-50W-50K



The fixture has classic traditional appearance, professional light distribution design, 90x120-degree beam angle, ideal for park landscaping, garden, architectural landscape lighting, suitable for wet locations

### eatures

- Die-cast Aluminum Housing with Powder Coat Finish (Dark Bronze)
- 1/2" Threaded Knuckle Stem

## **Technical Specifications**

#### **Electrical:**

- Voltage: 12V
- Wattage: 50W
- Power factor: >0.95
- Efficacy: 101/ 106 LM/W

#### Mechanical:

- Die-cast Aluminum Housing with Powder Coat Finish (Dark Bronze)
- Solid State Lighting Technology for Long Life, No Maintenance Needed and High-Efficiency
- High Conductive Aluminum LED Board
- 8-1/2" PC Spike Included
- 1/2" Threaded Knuckle Stem
- IP Rating: IP65
- Operating Temperature: -40°F to 104°F
- Suitable for Wet Locations
- Rotatable Shroud with Set Screw
- 7-Year Warranty

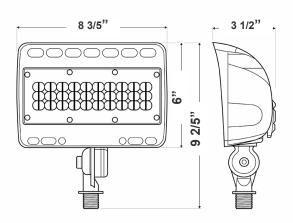
WFT

#### Other Models:

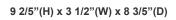
- 6W | 550LM | FLNW2-6W-30K 6W | 600LM | FLNW2-6W-50K
- 12W | 1290LM | FLNW2-12W-50K •

Note:

Customer Name: Project Name:



Type:



- 7-Year Warranty
- Lens Type: Plaid Tempered Glass + Aluminum Reflectors

#### Lighting:

- LED Type/Brand: Lumileds LEDs / SMD 3030
- Total Lumens: 5050LM and 5300LM
- Color Temperature: 3000K / 5000K
- Color Rendering Index: >82
- Beam Angle: 90° x 120°
- Lifespan: 100,000 Hrs.

#### Applications:

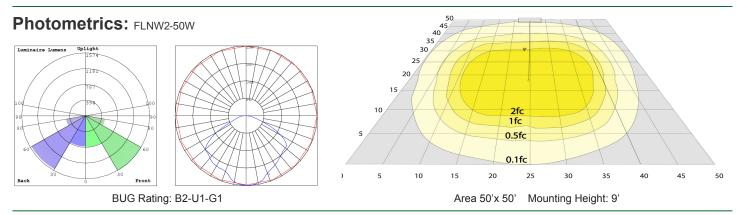
The fixture has classic traditional appearance, professional light distribution design, 90x120-degree beam angle, ideal for park landscaping, garden, architectural landscape lighting, suitable for wet locations

- 12W | 1200LM | FLNW2-12W-30K ·
- 24W | 2400LM | FLNW2-24W-30K
- 30W | 3000LM | FLNW2-30W-30K
- 30W | 3200LM | FLNW2-30W-50K





- 24W | 2550LM | FLNW2-24W-50K



#### **Other Views:**

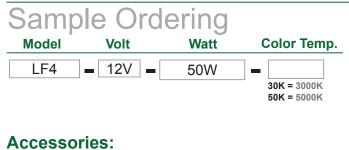


Side View



#### Performance Table: FLNW2-50W

MODEL NO.	Wattage	Voltage	Lumens	Color Temp.	BUG Rating	LPW
FLNW2-50W-30K	50W	12V	5050LM	3000K	B2-U1-G1	100
FLNW2-50W-50K	50W	12V	5300LM	5000K	B2-U1-G1	106



#### **ACCESSORIES:**





FLN-SH50 5 2/3" x 8 1/4"

Blank = No Option For Accessories FLN-SH50 = Cutoff Shroud (Polycarbonate)